Dem@Home: Ambient Intelligence for Clinical Support of People Living with Dementia

Stelios Andreadis, Thanos G. Stavropoulos, Georgios Meditskos and Ioannis Kompatsiaris

Information Technologies Institute, Center for Research and Technologies - Hellas, Greece {andreadisst, athstavr, gmeditsk, ikom}@iti.gr

Abstract. With the ever-growing prevalence of dementia, nursing costs are increasing, while the ability to live independently vanishes. Dem@Home is an ambient assisted living framework to support independent living while receiving intelligent clinical care. Dem@Home integrates a variety of ambient and wearable sensors together with sophisticated, interdisciplinary methods of image and semantic analysis. Semantic Web technologies, such as OWL 2, are extensively employed to represent sensor observations and application domain specifics as well as to implement hybrid activity recognition and problem detection. Complete with tailored user interfaces, clinicians are provided with accurate monitoring of multiple life aspects, such as physical activity, sleep, complex daily tasks and clinical problems, leading to adaptive non-pharmaceutical interventions. The method has been already validated for both recognition performance and improvement on a clinical level, in four home pilots.

Keywords: ambient assisted living, sensors, semantic web, ontologies, reasoning, context-awareness, dementia

1 Introduction

The increase of the average lifespan across the world has been accompanied by an unprecedented upsurge in the occurrence of dementia, with high socio-economic costs, reaching 818 billion US dollars worldwide, in 2015. Nevertheless, its prevalence is increasing as the number of people aged 65 and older with Alzheimer's disease may nearly triple by 2050, from 46.8 million to 131 million people around the world, the majority of which, living in an institution [1].

Assistive technologies could enhance clinicians' diagnosis and decision making, in order to meet individual needs, but also to be used as an objective assessing measure of cognitive status and disease progress of patients. Furthermore, assistive technology is expected to play a critical role in improving patients' quality of life, both on cognitive and physical level, whereas cost is reduced. Drawbacks of current health services are that they often aim to evaluate single needs (e.g. pharmacological treatment) or detect problems solely via interviews, leading to generic interventions by clinicians. However, home remote monitoring of patients is a promising "patient-centered" man-

agement approach that provides specific and reliable data, enabling the clinicians to monitor patients' daily function and provide adaptive and personalized interventions.

Towards this direction, we propose Dem@Home, a holistic approach for context-aware monitoring and personalized care of dementia at homes, prolonging independent living. To begin with, the system integrates a wide range of sensor modalities and high-level analytics to support accurate monitoring of all aspects of daily life including physical activity, sleep and activities of daily living (ADLs), based on a service-oriented middleware [2]. After integrating them in a uniform knowledge representation format, Dem@Home employs semantic interpretation techniques to infer complex activity recognition from atomic events and highlight clinical problems. Specifically, it follows a hybrid reasoning scheme, using DL reasoning for activity detection and SPARQL to extract clinical problems. Utterly, Dem@Home presents information to applications tailored to clinicians and patients, endorsing technology-aided clinical interventions to improve care. Dem@Home has been deployed and evaluated in four home pilots showing optimistic results with respect to accurate fusion and activity detection and clinical value in care.

The rest of the paper is structured as follows: Section 2 presents relevant work, while Section 3 gives an overview of the framework. Section 4 elaborates on data analytics, presenting the activity recognition and problem detection capabilities of Dem@Home. Section 5 describes the GUIs supported by the framework to provide feedback to clinical experts or patients, Section 6 presents the evaluation results and Section 7 concludes the paper.

2 Related Work

Pervasive technology solutions have already been employed in several ambient environments, either homes or clinics, but most of them focus on a single domain to monitor, using only a single or a few devices. Such applications include wandering behavior prevention with geolocation devices, monitoring physical activity, sleep, medication and performance in daily chores [3] [4].

In order to assess cognitive state, activity modelling and recognition appears to be a critical task, common amongst existing assistive technology. OWL has been widely used for modelling human activity semantics, reducing complex activity definitions to the intersection of their constituent parts. In most cases, activity recognition involves the segmentation of data into snapshots of atomic events, fed to the ontology reasoner for classification. Time windows [5] and slices [6] provide background knowledge about the order or duration [7] of activities are common approaches for segmentation. In this paradigm, ontologies are used to model domain information, whereas rules, widely embraced to compensate for OWL's expressive limitations, aggregate activities, describing the conditions that drive the derivation of complex activities e.g. temporal relations.

Focusing on clinical care through sensing, the work in [8] has deployed infrared motion sensors in clinics to monitor sleep disturbances, limited, though, to a single sensor. Similarly, the work in [9] presents a sensor network deployment in nursing

homes in Taiwan to continuously monitor vital signs of patients, using web-based technologies, verifying the system's accuracy, acceptance and usefulness. Nevertheless, it so far lacks the ability to fuse more sensor modalities such as sleep and ambient sensing, with limited interoperability.

Other solutions involve smart home deployments of environmental sensors to observe and assess elder and disabled people activities [10] [11]. The work in [12] monitors the residents' physical activity and vital signs by using wearable sensors, door sensors to measure presence and "fully automated biomedical devices" in the bathroom, while the system presented in [13] provides security monitoring, with actuators to control doors, windows and curtains, but none of the above records sleep. On the other hand, Dem@Home offers a unified view of many life aspects, including sleep and activities, to automatically assess disturbances and their causes, aiding clinical monitoring and interventions.

3 The Dem@Home Framework

Dem@Home proposes a multidisciplinary approach that brings into effect the synergy of the latest advances in sensor technologies addressing a multitude of complementary modalities, large-scale fusion and mining, knowledge representation and intelligent decision-making support. In detail, as depicted in Fig. 1, the framework integrates several heterogeneous sensing modalities, such as physical activity and sleep sensor measurements, combined input from lifestyle sensors and higher-level image analytics, providing their unanimous semantic representation and interpretation.

The current selection of sensors is comprised of proprietary, low-cost, ambient or

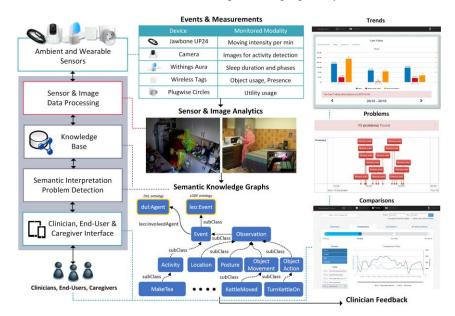


Fig. 1. Dem@Home architecture, sensors and clinical applications

wearable devices, originally intended for lifestyle monitoring, repurposed to a medical context. Ambient depth cameras¹ are collecting both image and depth data. The Plug sensors² are attached to electronic devices, e.g. to cooking appliances, to collect power consumption data. Tags³ are attached to objects of interest, e.g. a drug-box or a watering can, capturing motion events and Presence sensors are modified Tags that detect people's presence in a room using IR motion. A wearable Wristwatch ⁴ measures physical activity levels in terms of steps, while a pressure-based Sleep sensor⁵ is placed underneath the mattress to record sleep duration and interruptions.

Each device is integrated by using dedicated modules that wrap their respective API, retrieve data and process them accordingly to generate atomic events from sensor observations e.g. through aggregation. In the case of image data, computer vision techniques are employed to extract information about humans performing activities, such as opening the fridge, holding a cup or drinking [14]. All atomic events and observations are mapped to a uniform semantic representation for interoperability and stored to the system's Knowledge Base. Dem@Home applies further semantic analysis, activity recognition and detection of problems i.e. anomalies, and then all the derived information can be used by domain-specific applications offering a tailored view to different types of users.

4 Activity Recognition and Problem Detection

To obtain a more comprehensive image of an individual's condition and its progression, driving clinical interventions, Dem@Home employs semantic interpretation to perform intelligent fusion and aggregation of atomic, sensor events to complex ones and identify problematic situations, with a hybrid combination of OWL 2 reasoning and SPARQL queries.

Dem@Home provides a simple pattern for modelling the context of complex activities. First of all, sensor observations, including location, posture, object movement and actions, are integrated with complex activities in a uniform model, as types of events, extending the leo:Event class of LODE⁶ (Fig. 1). The agents of the events and the temporal context are captured using constructs from DUL⁷ and OWL Time⁸, respectively.

Each activity context is described through class equivalence axioms that link them with lower-level observations of domain models (Fig. 1). The instantiation of this pattern is used by the underlying reasoner to classify context instances, generated during the execution of the protocol, as complex activities. The instantiation involves

¹ Xtion Pro - http://www.asus.com/Multimedia/Xtion PRO/

² Plugwise sensors - https://www.plugwise.nl/

³ Wireless Sensor Tag System - http://wirelesstag.net/

⁴ Jawbone UP24 - https://jawbone.com

⁵ Withings Aura - http://www2.withings.com/us/en/products/aura

⁶ LODE - http://linkedevents.org/ontology/

⁷ DUL - http://www.loa.istc.cnr.it/ontologies/DUL.owl

⁸ OWL Time - http://www.w3.org/TR/owl-time/

linking ADLs with context containment relations through class equivalence axioms. For example, given that the activity *PrepareHotTea* involves the observations *Turn-KettleOn*, *CupMoved*, *KettleMoved*, *TeaBagMoved* and *TurnKettleOff*, its semantics are defined as:

 $PrepareTea \equiv Context \sqcap \exists contains. TurnKettleOn \sqcap \exists contains. CupMoved \sqcap \exists contains. KettleMoved \sqcap \exists contains. TeaBagMoved \sqcap \exists contains. TurnKettleOf f$

According to clinical experts involved in the development of Dem@Home, high-lighting problematic situations next to the entire set of monitored activities and metrics would further facilitate and accelerate clinical assessment. Dem@Home uses a set of predefined rules (expressed in SPARQL) with numerical thresholds that clinicians can adjust and personalize to each of the individuals in their care, through a GUI. Furthermore, each analysis is invoked for a period of time allowing different thresholds for different intervals e.g. before and after a clinical intervention. Problematic situations supported so far regard night sleep (short duration, many interruptions, too long to fall asleep), physical activity (low daily activity totals), missed activities (e.g. skipping daily lunch) and reoccurring problems (problems for consecutive days).

5 End-User Assessment Application

At the application level, Dem@Home provides a multitude of user interfaces to assist both clinical staff, summarizing an individual's performance and highlighting abnormal situations, and patients, proposing simplified view of measurements and educational material.

The clinician interface offers four different approaches to monitoring a patient, i.e. *Summary*, *Comparison*, and *All Observations*, as well as four options of time extent of the data, i.e. *One-Day*, *Per Day*, *Per Week* and *Per Month*. In One-Day Summary, sleep measurements are obtained from one single night and are categorized as *Total Time in Bed but Awake*, *Total Time Shallow Sleep*, *Total Time Deep Sleep*, *Total Time Asleep*, *Number of Interruptions* and *Sleep Latency* (Fig. 2). In Summary Per Day, the

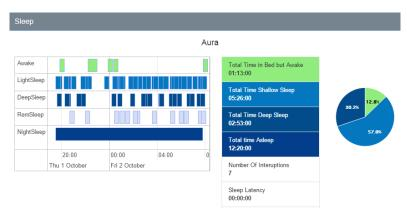


Fig. 2. The clinician interface regarding sleep parameters, in One-Day Summary session.



Fig. 3. Sleep, daily activities and problems in Summary Per Day session.

clinician is able to select to a time interval between two dates or a single date, to observe sleep stages, physical levels and other activities of daily living, derived from power consumption, moved objects and presence in rooms (Fig. 3). Moreover, the clinician can set specific thresholds about sleeping problems during the night and a problems section will be added (bottom of Fig. 3). In Comparison per Day, different measurements of a particular time period can be combined in the same chart, allowing the clinician to check how observations affect each other, e.g. how physical activity affects sleep or how usage of a device affects a daily activity (Fig. 4). Finally, Correlation shows a scatterplot for two types of measurements, while All Observations shows all collected data in detail. The Per Week/Month options offer the abovementioned functionalities summarized per week/month.

On the other hand, patients are introduced to an alternative interface, tailored to provide easy monitoring of their daily life and simple interaction with the clinicians. Accessed by a tablet device, a limited view of the most important measurements is displayed, to avoid overwhelming the users or even stressing them out. The patient interface presents 3-day information regarding Physical Activity (daily steps and burned calories), Sleep, Usage of Appliances and Medication. Especially in Sleep section, patient is notified about how many sleep interruptions they had during the

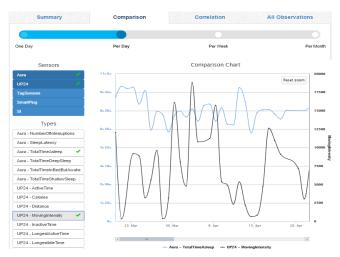


Fig. 4. Comparison Per Day chart between two activities

night. In addition to sensor readings, the patient interface is enhanced with educational material, such as recipes or instructions to guide them step-by-step to perform routine tasks, and the ability to exchange messages between end-users and clinicians. Overall, the application is explicitly design to help patients feel confident and secure with the system they are using, but also to encourage social interaction between users and clinicians.

6 Evaluation

Dem@Home was evaluated in four home installations, in the residences of individuals living alone, clinically diagnosed with mild cognitive impairment or mild dementia, and maintained for four months. Sensors and relevant home areas or devices of the installation (Table 1) were selected after a visit from the clinician to the participants. The majority of deployed sensors covered the areas of kitchen, bathroom and bedroom, since these rooms are strongly linked with most daily activities.

Since the framework embodies an interdisciplinary approach, it was evaluated both from research and clinical perspective. Firstly, we evaluate the effectiveness of activity recognition through fusion of sensor data and existing multimedia analytics. Secondly, clinical results vary and add significant value to monitoring and interventions.

For the evaluation of the ontology-based fusion and activity recognition capabilities of Dem@Home, ground truth has been obtained through annotation (performed once), based on images from ambient cameras. We use the True Positive Rate (TPR) and Positive Predicted Value (PPV) measures, which denote recall and precision respectively, to evaluate the performance with respect to ADLs recognized as performed. The clinical expert suggested the monitoring of five activities, namely drug box preparation, cooking, making tea, watching TV and bathroom visit. Table 2 depicts the pertinent context dependency models defined.

Table 1. Sensors in home installation

Sensor	Home area or device		
Camera	Kitchen, Living room, Hall		
Plugs	TV, Iron, Vacuum, Cooking device, Boiler, Kettle, Bathroom lights		
Tags	TV remote, Iron, Fridge door, Drug cabinet, Drug box, Tea bag, Cup		
Presence	Kitchen, Bathroom, Living room		
Wristwatch	User's arm		
Sleep sensor	Bed		

Table 2. Context dependency models for the evaluation

Activity Concept	Context dependency set	
PrepareDrugBox	DrugBoxMoved, DrugCabinetMoved, KitchenPresence	
Cooking	TurnCookerOn, KitchenPresence	
PrepareTea	TurnKettleOn, TeaBagMoved, CupMoved, KitchenPresence,	
	TurnKettleOff	
WatchTV	TurnTvOn, RemoteControlMoved, LivingRoomPresence	
BathroomVisit	BathroomPresence, TurnBathroomLightsOn	

Table 3. Precision and recall for activity recognition

Activity	Recall (TPR)	Precision (PPV)
PrepareDrugBox	0.86	0.89
Cooking	0.61	0.68
PrepareTea	0.81	0.86
WatchTV	0.87	0.80
BathroomVisit	0.91	0.94

Dem@Home's ADL activity recognition performance has been evaluated on a dataset of 31 days, in July 2015. As observed on Table 3, the more atomic and continuous an activity is, the more accurate the detection. *BathroomVisit*, most accurately detected, is never interleaved to do something else. On the contrary, cooking is a long-lasting activity interrupted by instances of other events (e.g. watching TV) and influenced by uncertainty and the openness of the environment. *WatchTV* and *PrepareTea* are fairly short in duration, causing less uncertainty and interleaved events in between, yielding decent precision and recall rates.

On the other hand, the clinical evaluation of the framework regards its capabilities and the fulfillment of clinical requirements. With Dem@Home supporting clinical interventions, significant improvement was found in post-pilot clinical assessment in multiple domains, such as increase in physical condition and sleep quality, utterly bringing about positive change in mood and cognitive state, measured objectively by neuropsychological tests. In detail, the first participant has overcome insomnia, the lack of exercise and neglecting daily chores. The second participant has shown improvement in sleep and mood, while the other two users have been benefited with respect to sleep and medication.

7 Conclusion and Future Work

Dem@Home is an ambient assisted living framework integrating a variety of sensors, analytics and semantic interpretation with a special focus on dementia ambient care. New, affordable sensors have been integrated seamlessly into the framework, along with a set of processing components, ranging from sensor to image analytics. All knowledge is semantically interpreted for further fusion and detection of problematic behaviours, while tailored user interfaces aim to detailed monitoring and adaptive interventions. Evaluation of the framework has yielded valuable and optimistic results with respect to accurate fusion and activity detection and clinical value in care.

Regarding future directions, Dem@Home could be extended for increased portability and installability. Specifically, establishing an open source, IoT-enabled semantic platform, following the latest advances in board computing would allow the platform to be easily deployed in multiple locations. Combined with the infrastructure to push the events on a cloud infrastructure, the framework could constitute a powerful platform for telemedicine and mobile health, combing sensors and sophisticated ambient intelligence techniques such as computer vision.

8 Acknowledgement

This work has been supported by the H2020-ICT-645012 project KRISTINA: A Knowledge-Based Information Agent with Social Competence and Human Interaction Capabilities.

9 References

- 1. Prince, M., Wimo, A., Guerchet, M., Ali, G., Wu, Y.T., Prina, M.: World Alzheimer Report 2015. The global impact of dementia. An analysis of prevalence, incidence, cost and trends. Alzheimers Dis. Int. Lond. (2015).
- 2. Stavropoulos, T.G., Meditskos, G., Kontopoulos, E., Kompatsiaris, I.: The DemaWare Service-Oriented AAL Platform for People with Dementia*. Artif. Intell. Assist. Med. AI-AMNetMed 2014. 11 (2014).
- 3. Kerssens, C., Kumar, R., Adams, A.E., Knott, C.C., Matalenas, L., Sanford, J.A., Rogers, W.A.: Personalized technology to support older adults with and without cognitive impairment living at home. Am. J. Alzheimers Dis. Other Demen. 1533317514568338 (2015).
- 4. Dawadi, P.N., Cook, D.J., Schmitter-Edgecombe, M., Parsey, C.: Automated assessment of cognitive health using smart home technologies. Technol. Health Care Off. J. Eur. Soc. Eng. Med. 21, 323 (2013).
- Okeyo, G., Chen, L., Wang, H., Sterritt, R.: Dynamic sensor data segmentation for real-time knowledge-driven activity recognition. Pervasive Mob. Comput. 10, 155–172 (2014).

- 6. Riboni, D., Pareschi, L., Radaelli, L., Bettini, C.: Is ontology-based activity recognition really effective? In: Pervasive Computing and Communications Workshops. pp. 427–431. IEEE (2011).
- 7. Patkos, T., Chrysakis, I., Bikakis, A., Plexousakis, D., Antoniou, G.: A reasoning framework for ambient intelligence. In: Artificial Intelligence: Theories, Models and Applications. pp. 213–222. Springer (2010).
- 8. Suzuki, R., Otake, S., Izutsu, T., Yoshida, M., Iwaya, T.: Monitoring daily living activities of elderly people in a nursing home using an infrared motion-detection system. Telemed. J. E Health. 12, 146–155 (2006).
- 9. Chang, Y.-J., Chen, C.-H., Lin, L.-F., Han, R.-P., Huang, W.-T., Lee, G.-C.: Wireless sensor networks for vital signs monitoring: Application in a nursing home. Int. J. Distrib. Sens. Netw. 2012, (2012).
- 10. Helal, S., Mann, W., King, J., Kaddoura, Y., Jansen, E., others: The gator tech smart house: A programmable pervasive space. Computer. 38, 50–60 (2005).
- 11. Demongeot, J., Virone, G., Duchêne, F., Benchetrit, G., Hervé, T., Noury, N., Rialle, V.: Multi-sensors acquisition, data fusion, knowledge mining and alarm triggering in health smart homes for elderly people. C. R. Biol. 325, 673–682 (2002).
- 12. Tamura, T., Togawa, T., Ogawa, M., Yoda, M.: Fully automated health monitoring system in the home. Med. Eng. Phys. 20, 573–579 (1998).
- 13. Bonner, S.G.: Assisted interactive dwelling house. In: Proc. 3rd TIDE Congress: Technology for Inclusive Design and Equality Improving the Quality of Life for the European Citizen. p. 25 (1998).
- 14. Avgerinakis, K., Briassouli, A., Kompatsiaris, I.: Recognition of Activities of Daily Living for Smart Home Environments. In: Intelligent Environments (IE), 2013 9th International Conference on. pp. 173–180. IEEE (2013).